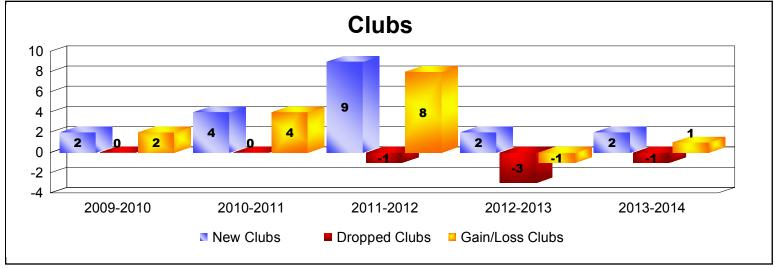
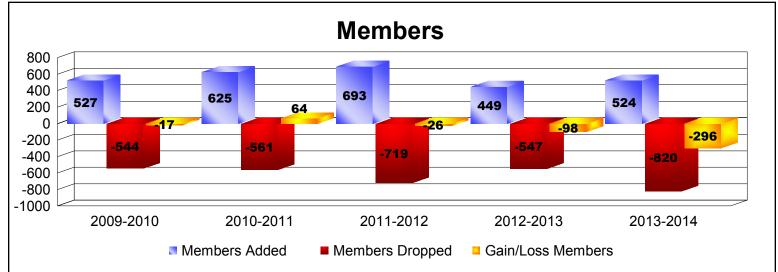
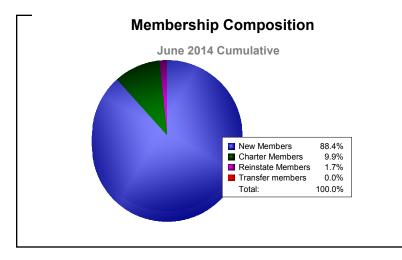
District 356 F

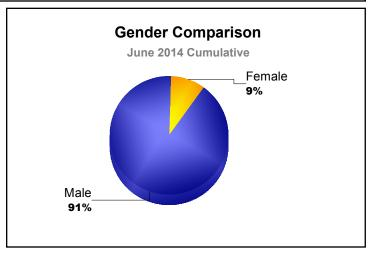
As of June 2014 Cumulative

Year	New Clubs	Dropped Clubs	Gain/ Loss Clubs	New Members	Charter Members	Reinstate Members	Transfer Members	Total Member Added	Total Members Dropped	Gain/ Loss Members
2009-2010	2	0	2	384	105	13	25	527	-544	-17
2010-2011	4	0	4	509	103	11	2	625	-561	64
2011-2012	9	-1	8	398	275	17	3	693	-719	-26
2012-2013	2	-3	-1	375	65	6	3	449	-547	-98
2013-2014	2	-1	1	463	52	9	0	524	-820	-296
Average	4	-1	3	426	120	11	7	564	-638	-75









MBR0065 Page 1 of 1 9/2/2014 12:31:27PM